

SHELVES

WALLS

MANTELS





stollindustries.com



FORGING PARTNERSHIPS SINCE 1969.

Stoll Fireplace, Inc. was established in 1969 when Mr. William Stoll designed and hand-crafted a custom screen for his South Carolina home. Mr. Stoll's Christian values continue to be the guiding principles of the company's ethical standards and customer satisfaction.

Stoll Industries was formed after a lasting and successful tenure in the fireplace industry. Using their expertise in metal works, Stoll Fireplace, Inc. decided to broaden their custom metal designs to feature cabinets, walls, doors, drawers and backsplashes.

Today, the 3rd generation of the family continues to build on Stoll's reputation in the industry for innovation, customer support, and quality hand-crafted products for the home.

Our Mission:

To be **intentional** in our actions. building an environment of **honesty** and **faith** that creates a platform for **God** in the workplace.



PROUDLY MADE
IN THE USA.

Our wide range of products can be found in the finest specialty stores and design centers throughout the US and Canada.





Wall Systems

Cabinet Facings

Range Hoods

Backsplashes



153 hwy 201 / abbeville, sc 29620 www.stollindustries.com





Contents:

Metal Wall Panels	
Decorative metal wall cladding systems	4
NEW Aluminum Shiplap	8
NEW Dimensional Wall	9

Glass and Porcelain Wall Panels

Glass or Porcelain panels wrapped in a metal frame

Glass Panels	10
NEW Porcelain Panels	12

Floating Shelves

Non-combustible metal floating shelves		
Transitional Shelf	16	
NEW Woodgrain Shelf	18	

NEW Build-Out-Kits

Choose from a variety of custom finishes 20

Metal Finishes	
Choose from a variety of custom finishes	22

Glass Fireplace Doors and accessories

For more information, please visit stollindustries.com



Horizontal Layout

Our horizontal panels create strong lines and shadows that compliment the trendy linear design. These panels can be made as narrow or as wide as the desired style.



Accents Add depth & style while hiding

Add depth & style while hiding seams between panels.



Customizable Custom made to any size within 5'x10' panels





Over 20 Finshes Standard or premium options (see p.22 for more)



Built Strong

High quality 1/8" sheets fabricated through a rolling process of temperatures over 1000°F





Individually cut in proportion to the wall or space being covered, each tile has a precise laser cut edge, and are placed close together resulting in tight joints and clean lines.



Accents

Add depth & style while hiding seams between panels.



Custom made to a

Custom made to any size within 5'x10' panels



Over 20 Finshes Standard or premium options (see p.22 for more)



Built Strong

High quality 1/8" sheets fabricated through a rolling process of temperatures over 1000°F



Wall - Antique Black finish • Transitional Shelf Fireplace Door - Transitional in Champagne finish



Visually heighten the feel of the room with our clean vertical design.

The rich texture of our powdercoat and handfinished premium finishes reduce the need for additional artwork.



Accents

Add depth & style while hiding seams between panels.



Customizable

Custom made to any size within 5'x10' panels



Over 20 Finshes Standard or premium options (see p.22 for more)



Built Strong

High quality 1/8" sheets fabricated through a rolling process of temperatures over 1000°F



Fireplace Door - Industrial in Textured Black finish • Industrial 1800 Toolset

Four-Panel Layout

Make a statement with the smooth, clean look of our four panel design.

Each wall is strategically designed by our C.A.D. team to best fit your room and setting.



Accents Add depth & style while hiding

Add depth & style while hiding seams between panels.



Customizable Custom made to any size

within 5'x10' panels




Over 20 Finshes Standard or premium options (see p.22 for more)



Built Strong

High quality 1/8" sheets fabricated through a rolling process of temperatures over 1000°F





A non-combustible metal solution for the extremely popular wooden shiplap look.

Other benefits include weather resistance for outdoor applications, and ease of install!



Customizable 5" panels, custom made

to your desired width



Over 20 Finshes Standard or premium options (see p.22 for more)

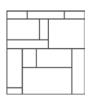


Built Strong

High quality 1/8" sheets fabricated through a rolling process of temperatures over 1000°F



Wall - White Shiplap + Woodgrain Floating Shelf Fireplace Door - Original in Textured Black finish • Toolset • Ring Log Holder



Dimensional Layout

An innovative mounting system allows for this unique design, which combines tiled panels of different sizes for a distinct modern look.



Customizable Custom made to any size within 5'x10' panels



Over 20 Finshes Standard or premium options (see p.22 for more)



Built Strong

High quality 1/8" sheets fabricated through a rolling process of temperatures over 1000°F



Wall - Antique Red finish Fireplace Door - Nolita in Brite Nickel finish



Glass Panels

The beautiful addition of backpainted glass or reflective decorative mirrors can enhance any space. Each wall layout is customized to fit your application, and installed with our sturdy metal frames and mounting hardware.

A combination of separate framed glass panels, designs range from simple squares to complex patterns.



8 Elegant Glass Options Pattern and color options



Custom made to any size

within 5'x5' panels



Strong & Safe Aluminum frame encases the glass for added strength and protection



Glass Insert Options

Stoll has partnered with multiple glass companies to offer a wide variety of beautiful glass options for our wall systems.

Mirror Glass

- Available in fabric and celsius patterns in both bronze and grey tints
- Featuring SoftEtch technology to resist stains and fingerprints
- More custom options available for large orders
- Vinyl safety backer is applied to the back of the glass to insure that the mirror stays in tact in case of breakage.

Back Painted Glass

- All back painted glass is tempered for safety
- Featuring SoftEtch technology to resist stains and fingerprints
- Available in white, red, blue and black
- Custom colors available for large orders



White Etch



Red Etch



Bronze Fabric Mirror



Bronze Celsius Mirror



Blue Etch



Grey Fabric Mirror



Grey Celsius Mirror



Black Etch



Porcelain Panels

Porcelain tiles encased with a thin metal frame make this modern wall unique.

The textured porcelain provides a look that sets it apart from many glass and metal styles.



3 Elegant Porcelain Options Fabric-like textures with metal tones



Customizable Custom made to any size within 5'x5' panels




Finshes Frames available in select powdercoated options



Built Strong

Aluminum frame encases the porcelain panels for added strength and protection



Argento

NEW



Shelves

Floating shelves are a popular décor concept, and no one does it as well as Stoll. Our endless design and color options, combined with our simple installation, make our metal shelves the perfect accent to any room.

Our shelves are non-combustible, and provide protection for your entertainment center, while accenting your fireplace setting. Use our stainless steel shelves to add a modern, contemporary touch to your room, or for all outdoor applications.



Non-Combustible Can go over fireplaces, stoves or just about anywhere!



Simple Installation Two-piece construction allows for quick and easy installation.



Customizable Custom sizes, lengths, and styles



Finishes Available in a variety of finishes and options



Decorative Banding

Choose from 3 of our banding styles. Accented with rivets or our two-step hammering process, our hand-crafted banding wraps around and enhances the beauty of your shelf.







Old World

Blacksmith

Aged Iron

Decorative Brackets

Highlight your shelf with one of our faux support brackets. These brackets are conveniently attached to the shelf, and do not require wall anchoring.








Scroll

Bluetooth Package

Features LED lighting and bluetooth speaker.







Woodgrain Shelf

Featuring a state of the art process, these metal shelves provide a wood grain look, while retaining all of the benefits of a metal shelf, such as noncombustibility.



NEW

Customizable Custom sizes, lengths, and styles

Transitional Shelf

Adding the rustic beauty of wood inserts to our existing metal shelf creates a transitional style that combines rustic and traditional together.

Works in a large variety of decor settings.



Customizable Custom sizes, lengths, and styles



Finishes & Inserts Choose from a variety of finishes, accents and even wood inserts (metal finishes, p.22)





Engadina



Salon







Fireplace Build-Out Kits

Looking to add a fireplace to your room, but don't have an existing chimney or fireplace? Look no further than our Build-out Kits. Choose from four pre-designed kits, each offering unique features and accents. Want to order a custom size, remove a shadow box, or use your own non-vented firebox? All of this is possible and more with Stoll's Build-out Kits.



Customizable 4 standard packages available,

or customize your own.



Finishes & Inserts Choose from a variety of finishes, accents (*finishes p.22*)



Put a fireplace almost anywhere!



Fireplace Cabinet Choose from one of our pre-designed package sizes, or provide custom specifications.



Facing / Surround Pick your own color to perfectly accent your living space.

Available in 4 Packages

Choose the package that fits your space and customize with accents & more.





Cottageville

Rockville



Accents & More!

Each kit features unique accents: Shelves, shadow boxes, corner posts, and additional accents to suite your style.



Choose a Fireplace

Choose from one of our electric fireplaces, or provide your own electric/non-vented fireplace.



Summit




Williamston

For more information visit stollindustries.com/build-out-kit

Standard Powder Coat Options Our powder coat process offers a durable, lasting finish.



Premium Powder Coat Options* Our two-step hand-finished process makes each finished product unique.







Range Hoods

Our wide range of products can be found in the finest specialty stores and design centers throughout the US and Canada.

Fireplac	e Doors

& Accessories



Cabinet Facings

Г			
4	-	-	<u> </u>

Backsplashes

153 hwy 201 / abbeville, sc 29620 www.stollindustries.com



fall 2019